2023 PRODUCT GUIDE

Woodworking Tools and Machinery





CARBATEC.COM.AU 1800 658 111









Double-Sided Flush Cutting Replacement Blade:

Part No. **Z-150D**

Part No. **Z-151D**

Part No. PAX-G8



Single Sided Flush Cutting Replacement Blade:

Japanese Fine Tooth Joinery Saw - 240 mm

Blade for Z-7029 Japanese Fine Tooth Joinery Saw

ZETSAW

Part No. **Z-7029**

Part No. **Z-7030**

Part No. **Z-150S**

Part No. PAX-22

Japanese General Purpose Saw - 150 mm Part No. **Z-7010** Blade for Z-7010 Japanese General Purpose Saw Part No. **Z-7011**

ZETSAW

PAX SAWS

Veneer Saw

Part No. PAX-VS







Pégas **PEGAS HD Coping Saw** Part No. **PEG-49-711**





PAX SAWS



TOPMAN Square Head Hammer - 115 g

Part No. **JH-115** Also available in 225 g Part No. **JH-225**



CARBATEC Wooden Carpenter's Mallet - 113 mm

carbatec.

Part No. CT-260420



- NAREX 140 mm Traditional Carpenters Mallet Part No. NRX-825300
- NAREX 290 mm Anti-Reflex Bounceless Mallet Part No. NRX-875102
- NAREX 170 mm Traditional Joiners Mallet Part No. NRX-825110
- NAREX Conical Scratch Awl Part No. NRX-874610

*⇔ve***rítas**

5 NAREX Marking Knife - Part No. NRX-822301



VERITAS
Cabinetmakers Mallet

Part No. **05E15-01**



CARBATEC Deadblow Hammer - 500 g

Part No. **PU-038**

Also available in 920 g - Part No. **PU-050**



GROZ Nail Punch - Set of 3

Part No. **GZ-25366**



NEW!

VERITAS Journeyman's Small Mallet 31 mm, 340 g

Part No. **05K15-01**



*veritas NEW!

VERITAS Journeyman's Large Mallet 41 mm, 510 g

Part No. **05K15-03**





♦GROZ





KUTZALL Tungsten Carbide 8" Flat Hand Rasp Coarse Part No. KUTZ-FT8330



KUTZALĽ

KUTZALL Tungsten Carbide 6" Half-Round Rasp Fine Part No. KUTZ-HR6170



KUTZALĽ

KUTZALL Tungsten Carbide 6" Half-Round Rasp Coarse Part No. KUTZ-HR6330



KUTZALĽ KUTZALL **Tungsten Carbide** 6" Warding Rasp Fine Part No. KUTZ-WD6170



KUTZALL Tungsten Carbide 6" Warding Rasp Coarse Part No. KUTZ-WD6330



CARBATEC 8 Pce Riffler Rasp Set Part No. CT-RIFFLER-8PCE



CARBATEC Diamond File Set Part No. **DF-10**

NEW! NAREX Fine Machine Cut Round 200 mm Rasp Part No. NRX-872562 NAREX **Coarse Machine Cut Round** 200 mm Rasp

NAREX Fine Machine Cut Flat 200 mm Rasp

Part No. NRX-872512

Part No. NRX-872552

NAREX **Coarse Machine Cut Flat** 200 mm Rasp Part No. NRX-872502


NAREX **Fine Machine Cut Half Round** 200 mm Rasp

Part No. NRX-872572

NAREX **Coarse Machine Cut Half Round** 200 mm Rasp

carbatec.com.au

Part No. NRX-872522







MTC Japanese Bevel Edge Chisels 9 Pce set, 6-38 mm

Part No. MBE-SET



TOPMAN Japanese Chisels 6 Pce set, 6-30 mm

Part No. JCS-6



PFEIL Cabinet Makers Chisels 6 Pce set, 6-26 mm

Part No. PF-CM-SET-6



MTC
Japanese Butt Chisel 1"
Carbon Vanadium

Part No. MBC-1-N



MTC Japanese Butt Chisel 1/2" Carbon Vanadium

Part No. MBC-12-N



MTC Japanese Butt Chisel 3/8" Carbon Vanadium

Part No. MBC-38-N



MTC
Japanese Butt Chisel 3/4"
Carbon Vanadium

Part No. MBC-34-N



MTC
Japanese Butt Chisel 1/4"
Carbon Vanadium

Part No. MBC-14-N



NAREX Wood Line Bevel Edge Chisel Set - 4 pieces Part No. NRX-853055



in 6-piece set, in wooden case
Part No. NRX-853055



NAREX Wood Line Plus Series Bevel Edge Chisel Set - 4 pieces Part No. NRX-863201



in 6-piece set, in wooden case Part No. NRX-853250

NEW!

NAREX Premium Richter Cryogenic Bevel Edge Chisel Set 5 pieces in wooden case

Part No. NRX-853600







PAX Cabinet Scraper Set -Rectangular - 4 pieces Part No. PAX-SS2



PAX Concave Scraper Set - 0.8 mm 3 pieces, 1/4" to 1-1/2" Part No. PAX-CC



PAX Convex Scraper Set - 0.8 mm 3 pieces, 1/4" to 1-1/2" Part No. PAX-CV



PFEIL Oval Burnisher Part No. PF-BURN-OVAL



LEE VALLEY Super Hard Cabinet Scraper Set 4 pieces Part No. **05K30-10**



LEE VALLEY Super Scraper Set 0.4 mm - 3 pieces Part No. **05K20-20**



veritas

VERITAS Variable Burnisher with Blade Part No. **05K37-01**



veritas **VERITAS** Mini Carbide Burnisher Part No. **05K20-30**



veritas

VERITAS Scraper Holder 6" Part No. **05K33-01**



VERITAS

*veritas





carbatec.com.au

*veritas

VERITAS Large Router Plane Part No. **05P38-01**



*veritas

VERITAS Flush Plane Part No. **05P20-01**



GROZ
Standard Block Plane
Part No. GZ-220N



GROZ Low-Angle Block Plane Part No. GZ-605N



GROZ Smoothing Plane - No. 4 Part No. GZ-39701



GROZ Smoothing Plane - No. 5 Part No. GZ-39702



♦GROZ

GROZ Jointing Plane - No. 7 Part No. GZ-39704



VERITAS
Low Angle Smoothing Plane
with PM-V11 Blade

Part No. **05P25-71**Optional blade also available.



◆ DERITAS
VERITAS
Standard Block Plane
with PM-V11 Blade
Part No. 05P22-81



♦ OPRITOS
VERITAS
Low-Angle Block Plane
with PM-V11 Blade
Part No. 05P22-71



VERITAS
Bevel-Up Smoother Plane
with PM-V11 Blade
Part No. 05P36-71



VERITAS Low-Angle Jack Plane with PM-V11 Blade Part No. 05 P34-71



♥ DERITASVERITAS


Round Spokeshave
with PM-V11 Blade
Part No. **05P33-74**



♥ DERITASFlat Spokeshave
with PM-V11 Blade
Part No. **05 P33-73**

A comprehensive range of hand tools is available.

Please contact us or visit our website for more information.





VERITAS
MK II Honing Guide
Part No. 05M09-01

Sharpening stone not included.



VERITAS Side Clamping Guide Honing Guide

Part No. **05M09-40**



DMT 8" DiaSharp - Fine

Part No. **DMT-D8F**Also available in Extra Fine
Part No. **DMT-D8E**



DMT 8" DiaSharp - Coarse

Part No. **DMT-D8C**Also available in Extra Coarse
Part No. **DMT-D8X**



CARBATEC Plane & Chisel Sharpening Guide

Part No. CSG-21

Diamond plate not included.



carbatec

CARBATEC Economy Honing Guide

Part No. **MJ-817**Diamond plate not included.



carbatec

CARBATEC Black Granite Surface Plate

Part No. **GSP-1**



DMF

DMT DuoSharp Molded Base

Part No. DMT-B8250





CARBATEC
Bench Grinder Tool Rest Kit
Part No. CT-CGJ-01



Bench Grinder Jig Accessory Kit



CARBATEC 200 mm CBN Grinding Wheel 25 mm × 5/8" Bore - 180 G



CARBATEC
Spindle and Gouge
Sharpening System
Part No. CT-SGSS-01

Part No. CT-CBN2002558











TORMEK **T4 Sharpening System** Part No. TOR-T4



Robert Sorby **ROBERT SORBY ProEdge Ceramic Belt** 120 grit

Part No. **RSB-WPE120C** Also available in 60 grit -Part No. RSB-WPE60C



Robert Sorby

ROBERT SORBY ProEdge Aluminium Oxide Belt 120 grit

Part No. RSB-WPE120A

Also available in:

60 grit - Part No. **RSB-WPE60A** 240 grit - Part No. RSB-WPE240A



ROBERT SORBY Proedge Angle Setting Guide Part No. RSB-WPROSET



Robert Sorky **ROBERT SORBY** ProEdge Woodworkers' Square Guide

Part No. RSB-WPESQW



ROBERT SORBY ProEdge Deluxe Sharpening System

Part No. RSB-WPED01D





CARBATEC

Combination Square Set Part No. CSQ-1625



TOPMAN Japanese Try Square Part No. **49N0502**



TOPMAN Shinwa Carpenter's Square 30×15 cm

Part No. **JTM-1884-008**



TOPMAN Shinwa Straight Scale Rule with stopper - 150 mm

Part No. **JTM-1929-310**



TOPMAN Shinwa Ruler Pick Up Scale Silver - 30 cm

Part No. **JTM-1929-003**

INCRA



INCRA Professional T-Rule - 150 mm Part No. IN-TDPROTO6

Also available in 300 mm: Part No. IN-TDPROT12



Centring Rule - 300 mm Part No. IN-CENT300M



Precison Bend Rule - 300 mm Part No. IN-BND300M Also available in 150 mm: Part No. IN-BND150M



INCRA Rule - 150 mm

Part No. IN-TRUL150M

Also available in 300 mm: Part No. IN-TRUL300M





INCRA Precision Protractor 160 mm Part No. IN-PRO16OM



CARBATEC Flexible Curve With Ruler 600 mm

Part No. **D-00503**



CARBATEC Steel Ruler - 150 x 18 mm

Part No. **RU-150W**



Set of 3 Metric Edge Rules

Part No. **05N46-50**





GROZ Stainless Steel Rule - 600 mm

Part No. **GZ-01343** Also available in 1000 mm: Part No. **GZ-01344**



carbatec CARBATEC Carbatec Self Adhesive Rule -762 mm (30")

Part No. **76030**




Part No. KR-KMA2900



SOBA

9" Rosewood Sliding Bevel Part No. CT-260435

SOBA



SOBA

SOBA Rosewood & Brass 45° Mitre Square

Part No. CT-260505









VERITAS Wheel Marking Gauge

Part No. **05N33-21**

VERITAS Metric Graduated Marking Gauge Part No. **05N35-21**



VERITAS Dual Marking Gauge Part No. **05N70-01**









KREG Automaxx™ 90° **Corner Clamp**

Part No. KR-KHCCC



KREG 3" Face Clamp

Part No. KR-KHC-PREMIUM



KREG 3" Automaxx™ **Wood Project Clamp** Part No. KR-KHC3



KREG 6" Automaxx™ **Wood Project Clamp** Part No. KR-KHC6



KREG Automaxx™ **Right Angle Clamp** Part No. **KR-KHCRA**





ROCKLER Frame Clamp Kit Part No. **RK-17477**



ROCKLER Heavy Duty Clamp Rack Part No. **RK-57164**



ROCKLER Sure-Foot Plus 3/4" Pipe Clamp

Part No. **RK-30921**



ROCKLER 36" Sure-Foot Aluminium Bar Clamp (900 mm)

Part No. **RK-41815**

Also available in 48" (1200 mm)

Part No. **RK-41816**



ROCKLER F-Style Clamp Rack Part No. **RK-34302** Clamps not included



ROCKLER Pipe Clamp Rack/ **Bar Clamp Rack**

Part No. **RK-33547**

Clamps not included

carbatec



CARBATEC Mitre Clamp Part No. CT-7901



CARBATEC External Mitre Clamp

Part No. TV-286 Also available: Internal Mitre Clamp

Part No. TV-276



CARBATEC Clamping Squares

Part No. SQS-1



CARBATEC Double Bar Clamp

Single clamp hardware only Part No. **YF-00101**



CARBATEC Band Clamp Cloth Max 3.5m

Part No. **96601**





WOLFCRAFT EHZ "PRO" One-Hand Clamp 300 mm capacity

Part No. WLF-PRO-65300 Available from 150-300 mm



WOLFCRAFT EHZ "PRO" One-Hand Clamp 300 mm capacity, Range 1

Part No. WLF-PRO-100300

Available from 150-915 mm



WOLFCRAFT EHZ Miniature One-Hand Clamps (2 Pack) - 110 mm capacity

Part No. WLF-EASY-40110



WOLFCRAFT EHZ "Easy" One-Hand Clamp 150 mm capacity, Range 1

Part No. WLF-EASY-75150 Available from 190-500 mm



WOLFCRAFT KS 24 Edge Clamp

Part No. WLF-EDGECLAMP



WOLFCRAFT FZH Spring Clamp with Hook

Part No. WLF-FZH50HANG



WOLFCRAFT Connector PRO/Easy One-Hand Clamp Adapter

Part No. WLF-EHZ-CONNECT



WOLFCRAFT

ES 22 Corner Clamp (2 Pack)

Part No. WLF-ES22-2PK



WOLFCRAFT **FZH Ergo Spring Clamp**

Part No. WLF-FZH30 Also available:

FZH Ergo Spring Clamp 2



WOLFCRAFT **FZ Spring Clamp** Range 1

Part No. WLF-FZ40

Also available: FZ Spring Clamp Range 2



WOLFCRAFT Microfix Mini Spring Clamp

Part No. WLF-MFIX20

Colour may vary



WOLFCRAFT **Microfix Spring Clamps** (4 Pack)

Part No.

WLF-MFIX30-4PK



WOLFCRAFT Microtip 60 Precision Spring Clamps (2 Pack)

WLF-MTIP-2PK





GROZ 150 mm Clamp-On Woodworking Vice

Part No. **GZ-39006**



Part No. **GZ-39100**

Also available in:

1050 mm capacity - Part No. **GZ-39101** 1350 mm capacity - Part No. **GZ-39102** 1660 mm capacity - Part No. **GZ-39103**




GROZ 175 mm Quick-Release Vice Part No. **GZ-39007**



175 mm Plain Screw Vice 200 mm capacity

Part No. **GZ-39001**





carbatec.com.au

BESSEY I-profile Sash Clamp 1800 mm Part No. BES-TL180

Also available in: 1200, 900 and 600 mm **BESSEY** K Body Revo 2.0 Clamp 2500 mm

Also available in: 2000, 1500, 1250, 1000, 800, 600, 300 mm

Part No. BES-KRE250-2K

More than ninety BESSEY clamping solutions at carbatec.com.au



BESSEY Hold-Down Workbench Clamp Part No. **TW162010-2K**



BESSEY Powergrip One Hand Clamp 600 mm

Part No. BES-EHZ60-2K

Also available in 300 mm

carbatec.

1

CARBATEC Tail Vice Hardware

Part No. CT-TV

3

CARBATEC Regular Front Vice Hardware

Part No. CT-FV-R

2


CARBATEC Shoulder Vice Hardware

Part No. CT-SV

4

CARBATEC Large Front Vice Hardware

Part No. CT-FV-L



5

CARBATEC Swivelling Bench Vice 150 mm

Part No. CT-SBV150

7

CARBATEC Clamp on Swivel Head Vice

Part No. CT-SHV060

9

CARBATEC Low Profile Vice

Part No. CT-LPV

6

CARBATEC Swivelling Bench Vice 100 mm

Part No. CT-SBV100

8

CARBATEC 125mm Swivelling & Rotating **Bench Vice**

Part No. CT-SHV125

CARBATEC Wide Foot Pipe Clamp Head Part No. CT-PIPE








CARBATEC 4" Cross Slide Vice Part No. CSV-4



CARBATEC Parrot Vice

Part No. PARROT-VISE





CARBATEC 4" Drill Press Vice Part No. **GD-134/4**



CARBATEC Heavy Duty Carver's Vice Part No. CV-236



The Festool 4 Schools program has been designed to provide schools, colleges and TAFEs all around Australia with access to tools that make both learning and teaching faster, easier and safer.



FESTOOL TS 55F 160 mm Plunge Cut Circular Saw in Systainer

Part No. **FE-576705**









FESTOOL DF 500 DOMINO Joining Machine in Systainer

Part No. **FE-574328**

Also available:

DF 700 DOMINO XL Joining Machine Plus in Systainer

Part No. **FE-576429**



Part No. **FE-498204**

Available in:

4 mm / 10 mm Part No. **FE-576794**

12 mm / 14 mm Part No. **FE-576792**





carbatec.com.au

FESTOOL 4
Schools

10% OFF Festool tools

70% Festool accessories and consumables

Demonstrations and training sessions

FESTOOL



FESTOOL RO 150 mm Rotex 3 en 1 Random Orbital Sander in Systainer

Part No. **FE-576019**



FESTOOL ETS 150 mm Random Orbital Sander in Systainer

Part No. **FE-576076**



FESTOOL ETS 150 mm Random Orbital 5 mm Sander in Systainer

Part No. **FE-576084**



FESTOOL CT 15 Litre HEPA Class Dust Extractor Part No. FE-577414



FESTOOL CTM 26 Litre M Class Dust Extractor Part No. FE-575758



FESTOOL
CTM 36 Litre M Class Dust Extractor
Part No. FE-576741





Find all the Carbatec router table kit options and the accessories available individually


at carbatec.com.au



CARBATEC Router Table Mitre GaugePart No.



CARBATEC Router Table Premium GuardPart No.



CARBATEC
Lift N Lock Router Lift
Part No. RT-LIFT-UNI



CARBATEC Lift N Lock Router Lift Suits fixed base routers



CARBATEC
2400W Router Power Unit
Part No. RT-RPU2400





CARBATEC
Compact Precision Router
Table Fence

Part No. **RT-FENCE-S**Available in two sizes.



CARBATEC
Pro Cast Iron Router Table
Top only

Part No.

RT-TABLECAST-S

Available in two sizes.



CARBATEC
Replacement Remote
NVR Power Switch
for Router Tables

Part No. RT-SWTASY

A huge range of CMT and ARDEN individual router bits and bit sets are available.







carbatec

CARBATEC
Brass Router Bushing Set
Part No. RM-9



carbatec

CARBATEC
Universal Router Base Plate
Part No. CT-BPA-1



triton

TRITON
Template Guide Kit 12 pce

Part No. TRI-TGA250



carbatec

CARBATEC Router Mat - 900 x 600 Part No. P-2436



ROCKLER 2 ¼ Interlock Signmaker's Lettering Kit


Part No. **RK-30610**



Large Router Table System
Part No. KR-PRS1045



DRILLING & BORING - BRAD POINT BITS, FORSTNER BITS & PLUG CUTTERS





carbatec.

CARBATEC 16 Piece Sawtooth & Forstner Combination Bit Set- Metric

Part No. CT-STB16PCE-M Also available in imperial Part No. CT-STB16PCE-I



carbatec

CARBATEC 5 Piece Forstner Style Bit Set

Part No.

FSB-5PCE-M



CMT 5 Piece **Brad Point Drill Set**

Part No.

517-001-00



CMT 8 Piece **Brad Point Drill Set**

Part No.

517-002-00



carbatec

Carbatec Forstner Bit Extension Part No. **EXTN-1**



CARBATEC Drill & Barrel Plug 8pce cutter Set Small

Part No. **PSG-8PCE-S**



carbatec

CARBATEC Drill & Barrel Plug 8pce cutter Set Large

Part No. PSG-8PCE-L



ARCHER

Archer 8 Piece Plug cutter Set Part No. PCS-8PCE



•veritas

Metric Snug Plug cutter Set - 3 pce

Part No. **05J05-50**






CARBATEC Compact Mitre Box - 600 mm Blade

Part No. CPTC-600

Replacement blades available for:

CPT-600 - 24TPi - Part No. CPTC-600-24T CPT-600 - 18TPi - Part No. CPTC-600-18T

CPT-600 - 14TPi - Part No. CPTC-600-14T



CARBATEC

Compact Mitre Box - 550mm Blade

Part No. CPT-550

Replacement blades available for:

CPT-550 - 24TPi - Part No. **CPT-550-24T**

CPT-550 - 18TPi - Part No. **CPT-550-18T**



carbatec.

CARBATEC

Compact Mitre Box - 350mm Blade

Part No. CPT-350

Replacement blades available for:

CPT-350 - 14TPi - Part No. CPT-350-14T

CPT-350 - 18TPi - Part No. CPT-350-18T



carbatec

CARBATEC Mitre Trimmer

Part No. **CT-MT**

Replacement blades available:

Part No. **CT-MT-BLADE**





Japanese Compound Saw Guide and S-265 KATABA Set

Part No. **Z-8008**



Replacement blade available:

Part No. **Z-8008-B**











LEIGH
Super Jig 12" (305 mm) with Metric Scales
Part No. LGH-SJ12M
Also available in 18" (457 mm)



LEIGH
D4R Pro Dovetail Jig with Metric Scales
Part No. LGH-D4R



LEIGH RTJ400 Router Table Dovetail Jig Part No. LGH-RTJ400



Part No. **LGH-SJ18M**

LEIGH GBS Adaptor to suit some Hitachi and Makita Part No. LGH-703





LEIGH Router Bit Set 51168 - for D4R Jig Part No. LGH-51168











KREG HD Pocket Hole Jig XL Part No. KR-KPHJ920





KREG 520PRO Pocket-Hole Jig Part No. KR-KPHJ520PRO







SawStop's patented safety system stops a spinning blade on contact with skin. The blade stops in less than 5 milliseconds and drops below the table, minimising a potentially life-altering injury to a mere scratch.



PROFESSIONAL Cabinet Saw with 36" T-Glide Rail

Part No. SST-PCS36TGLIDE

- 2200 W (3 HP) induction
- Max rip capacity: 914 mm
- Footprint (W×D×H): 1770×1060×1050 mm

Also available:

- Professional Cabinet Saw with 30" Premium Rail (SST-ICS52TGLIDE)
- Professional Cabinet Saw with 52" T-Glide Rail (SST-PCS52TGLIDE



SAWSTOP Dust Collection Arm Part No. SST-TSAODC



SAWSTOP Industrial Mobile Base for **Professional Cabinet Saw**

Part No. SST-PCS-MBIND



(SST-ICS52TGLIDE3)

Max rip capacity: 914 mm

90 kg+ of cast iron and steel

Also available:

Perfect for high cycle environments

Thicker and deeper cast iron table Larger and deeper T-Glide fence Safety switch on access doors

Footprint (W×D×H): 1755×1015 mm

Bigger hand wheels, larger motor access door, second access door

Industrial Cabinet Saw with 52" T-Glide Rail (SST-ICS52TGLIDE)

3 Phase Industrial Cabinet Saw with 36" Industrial Fence (SST-ICS36TGLIDE3) Industrial Cabinet Saw 5HP 415V 3PH with 52" Premium T-Glide Fence System

SAWSTOP Integrated Mobile Base for Professional Cabinet Saw

Part No. SST-MBPCS000



SAWSTOP 10" Standard Brake

Part No. SST-TSBC10R2



SAWSTOP Large Sliding Table

Part No. SST-TSA-SA70



SAWSTOP Sliding Crosscut Table

Part No. SST-TSASA48



SAWSTOP Folding Outfeed Table

Part No. SST-TSA-FOT



Floating Overarm Dust Collection

Part No. SST-TSG-FDC

Schools switch options are available. Please contact us for further information.

carbatec.com.au



SAWSTOP 40 Tooth Titanium Series Blade

Part No. SST-BTSR40ATB



SAWSTOP 80 Tooth Titanium Series Blade

Part No. SST-BTSP80HATB



SAWSTOP Standard 40 Tooth 10" Blade

Part No. **SST-CNS07148**Also availble in 60 teeth:

Part No. SST-CB104184



SAWSTOP 24T Ripping Blade

Part No. SST-BTSR24ATB



AMANA TOOLS

10" Prestige Electro-Blu Flat
Tooth Grind Ripping Blade

Part No. **AM-610240C**



CMT Industrial Rip and Crosscut Blade - 250mm - 60 Tooth

Part No. **285-060-10M**



CMT Industrial Low Noise and Chrome Coated Blade -80 Tooth 15° - ATB Grind

Part No. 285-680-10M

CMT

Sawston

SawStop

CMT Precision Dado Set - 203 mm (8") 5/8" bore

Part No. **230-524-08**



- Max rip capacity: 910 mm right, 430 mm left
- Dado capable 19 mm max.

Dado capable 19 mm max.

Outfeed table

36" steel rails

Cast iron cabinet mount trunnion

Footprint (W×D×H): 1663×1652×1081 mm

Footprint (W×D×H): 1663×1652×1081 mm



SAWSTOP Premium 8" Dado Set

Part No. SST-BTSDS82402



CARBATEC Reducing Bush 30 mm to 5/8" x 2 mm

Part No. **BU-30-58**





carbatec.

carbatec.

CARBATEC

Professional 250mm Cabinet Saw with 30" T-Glide Fence Kit

Part No. TS-C250P-30TG

- 1875 W (2 1/2 HP) induction
- Max rip capacity: 780 mm
- Dado capable
- Footprint (W×D×H): 1520×980×1060 mm

Many other saw blade options are available. Please contact us or visit our website for further information.





LAGUNA

LAGUNA Laguna 16" 3 HP Sheartec II Thicknesser

Part No. **LGT-TH-16**

- 2200 W (3 HP) induction motor
- Sheartec II helical cutterhead
- Max. cutting width 406 mm
- Integral digital height gauge



LAGUVA

LAGUNA 20" 5 1/2 HP (3 phase) **Sheartec II Thicknesser**

art No. **LGT-TH-20-3PH**

- 4100 W (5 1/2 HP) 3 phase induction motor
- Sheartec II helical cutterhead
- Max. cutting width 508 mm
- Integral digital height gauge

carbatec

CARBATEC 20" 3 1/2 HP Thicknesser with **Helical Cutterhead**

Part No. TH-X508C

- 2600 W (3 ½ HP) induction motor
- True helical cutterhead with 98 insert knives
- Max. cutting width 508 mm

Also available:

20" 5 HP Thicknesser with Helical Cutterhead 3 Phase

Part No. TH-X508C-3P





Carbatec Premium Carbide Inserts 14.33x2mm Square - 2 edges Pk10

Part No. CTI-143320-Z2

Available in 6 varieties.





CARBATEC 15" 3 1/2 HP Thicknesser with Helical Cutterhead

Part No. TH-X381C


- 2600 W (3 1/2 HP) induction motor
- True helical cutterhead with 74 insert knives
- Max. cutting width 381 mm



Instead of one full width blade striking the board, a true helical cutterhead features a series of smaller, four-sided solid carbide knives, wrapped around the cutterhead in a helical pattern. They carefully 'slice' their way through even the hardest of timber grain. Far quieter, far smoother finish than with a single blade.

Schools switch options are available. Please contact us for further information.







CARBATEC
Workshop LED Lamp with
Articulated Arm
Part No. JW-55NTL-LED



CARBATEC
Workshop LED Magnifying Lamp
Part No. CT-30LEB-LED



CARBATEC
Twin Featherboard Set
Part No. CT-FB-2PCE



CARBATEC
Mitre Gauge
Part No. MGT-02

carbatec

carbatec

carbatec

Schools switch options are available. Please contact us for further information.

^{*}Carbatec supplied machinery meet all applicable Australian standards. Please confirm that individual specifications meet relevant State or Territory specific school OHS Requirements.



BORA Heavy Duty Adjustable Mobile Base Part No. BORA-PM-2500



BORA Heavy Duty Mobile Base - All Swivel Wheels Part No. BORA-PM-3550



BORA PM-950 Workbench Caster Kit - Set of 4 Part No. BORA-PM-950

BORA

carbatec



BORA Universal Customisable Mobile Base Part No. BORA-PM-1100



CARBATEC Omni-Directional Mobile Base Part No. CT-MB-OMNI





LAGUVA

LAGUNA 14/12 Bandsaw CE Model

Part No. LGT-1412

- 1300 W (1-¾ HP) induction motor
- Laguna 5 piece ceramic guides
- Hi/Lo rip fence
- 330 mm cutting depth
- Footprint (W×D×H): 800×683×1784 mm



LAGUVA

LAGUNA 14BX Bandsaw CE Model

Part No. LGT-14BX

- 1800 W (2-½ HP) induction motor
- Laguna 5 piece ceramic guides
- Hi/Lo rip fence
- 330 mm cutting depth
- Rigid frame construction
- Footprint (W×D×H): 755×713×1790 mm





LAGUVA

LAGUNA 18BX Bandsaw CE Model

Part No. **LGT-18BX**

- 2200 W (3 HP) induction motor
- Laguna 5 piece ceramic guides
- Hi/Lo rip fence
- 406 mm cutting depth
- Rigid frame construction
- 460 mm ripping capacity
- Footprint (W×D×H): 919×759×1975 mm

Shown with optionnal wheels



CARBATEC 14" (345 mm) Heavy Duty High Capacity 3HP Bandsaw

Part No. BS-X3453C

- Powerful 2200 W (3 HP) induction motor
- Automatic electronic braking system
- · Micro switched doors for safety
- Solid cast iron wheels
- Extra high cutting capacity 360 mm
- Includes blade: 3/8" × 6TPI
- Footprint (W×D×H): 740×850×1920 mm



CARBATEC 21" (530 mm) Heavy Duty 3HP Bandsaw

Part No. BS-530C

- Powerful 2200 W (3 HP) induction motor
- Automatic electronic braking system
- Micro switched doors for safety
- · Solid cast iron wheels
- Extra high cutting capacity 350 mm
- Two blade speeds for different materials
- Includes blade: ¾" × 6TPI
- Footprint (W×D×H): 1002×727×1982 mm



A comprehensive selection of bandsaw blades is available. Schools switch options are available. Please contact us or visit our website for further information.







CARBATEC 300 mm Disc Sander with Brake & Half Guard

Part No. **DS-B300H**

- 900 W (1-1/4 HP) induction motor,
- 300 mm hook & loop sanding disc
- Easy adjust tilting table 0-45°
- · Includes brake and jalf guard







carbatec.

CARBATEC Belt/Disc Sander wth Stand 6" x 9"

Part No. BDS-1523H

- Powerful ¾ HP motor
- Belt size 150x2260 mm
- Hook and lood disc
- Footprint (W×D×H): 740×520×1400 mm



LAGUVA

LAGUNA Supermax 19/38 Wide Drum Sander CE Model

Part No. LGT-WDS-1938

Stand not included

- 1350 W (1-3/4 HP) induction motor
- 482 mm single pass / 965 mm double pass capacity
- Variable belt feed speed
- Footprint (W×D×H): 610×1016×610 mm (without stand)



LAGUVA

LAGUNA Supermax 25/50 Wide Drum Sander CE Model

Part No. LGT-WDS-2550

Stand not included

- 1350 W (1-¾ HP) induction motor
- 635 mm single pass / 1270 mm double pass capacity
- Variable belt feed speed
- Footprint (W×D×H):
 1170×685×610 mm (without stand)



LAGUVA

LAGUNA Supermax 19/38 or 25/50 Closed Cabinet Mobile Stand

Part No. LGT-WDS-STD-CLOS



LAGUVA

Supermax 19/38 or 25/50 Open Stand

Part No. LGT-WDS-STD-OPEN

Wheels and sander not included



CARBATEC

635 mm Wide Drum Sander - Twin Drum

Part No. WDS-630C

- 2200 W (3 HP) induction motor
- 635 mm wide sanding capacity
- 135 mm maximum stock thickness
- Independent drum adjustment
- Footprint (W×D×H): 1130×780×1300 mm



LAGUVA

LAGUNA SuperMax 16/32 Wide Drum Sander with stand CE Model*

Part No. LGT-WDS-1632

- 1100 W (1-1/2 HP) induction motor
- 405 mm single pass / 810 mm double pass
- Quick adjust lever
- Footprint (W×D×H): 860×560×550 mm (without stand)

See page 42 for available sanding wrap options. Schools switch options are available. Please contact us for further information.

carbatec.

CARBATEC Benchtop Drill Press Part No. DP-8550P

- 550 W (3/4 HP) induction motor
- 16 speed
- 320 mm swing
- 320 mm chuck to table
- MT2





carbatec.

CARBATEC Pedestal Drill Press

Part No. DP-750P

- 750 W (1 HP) induction motor
- 16 speed
- 360 mm swing
- 680 mm chuck to table
- MT2

carbatec

CARBATEC Extra Heavy Duty Pedestal Drill Press

Part No. DP-1500C

- 1500 W (2 HP) induction motor
- 12 speed
- 510 mm swing
- 550 mm chuck to table
- MT4

Nova Drill Presses

The world's most advanced drill press range, with unparalleled performance and versatility.

Designed to handle a wide variety of materials with ease, using powerful direct drive motor technology. They run quieter and without vibration due to their belt-less design. RPM and torque are computer controlled. Electronic variable speed control in both forward and reverse directions and automatic cut off at preselected depth.



carbatec

CARBATEC Radial Arm Drill Press

Part No. DP-R375H

- 375 W (1/2 HP) induction motor
- 5 speed
- Max. 840 mm swing
- 700 mm chuck to table
- MT:





NOVA Voyager DVR Drill Press

Part No

TK-DVR-DRILLPRES

- 1500 W (2 HP) direct drive motor
- 50-5500 rpm variable speed
- 450 mm swing
- 587 mm chuck to table
- MT2



NOVA Viking 16" DVR Drill Press Floor Standing Model

Part No.

TK-VIKING-FL

- 750 W (1 HP) direct drive motor
- 150-6000 rpm variable speed
- 406 mm swing
- 770 mm chuck to table
- MT2



NOVA Viking 16" DVR Drill Press

Part No. TK-VIKING

- 750 W (1 HP) direct drive motor
- 150-6000 rpm variable speed
- 406 mm swing
- 265 mm chuck to table
- MT2

Schools switch options are available. Please contact us for further unumation.

* Carbatec supplied machinery meet all applicable Australian standards. Please confirm that individual specifications meet relevant State or Territory specific school OHS Requirements.

32




LAGUNA

Cyclone Dust Extractors

The particles in a cyclonic swirl increase in velocity, creating higher CFM (Cubic Feet per Minute) and higher static pressure.

Larger and heavier particles slow down when meeting the crossbar and settle in the drum. Only the finer dust gets carried with the air stream up through the centre vane, through to the filter. All workshop air is returned filtered through the HEPA or 1 Micron canister.



- L-shaped dual mount motor bracket
 - Reduces vibration with oversized vertical bracket
- One-piece main plenum allows direct airflow Helps reduce resistance
- (3) Radial steel fan

Balanced to ISO 1940 standards

- Splitter inlet and sealed cap
 - Made of rubber, not hard plastic
 - Filter surface area up to 120% larger than competitors
- Canister paper made in Denmark
- Ingenious lift system eliminates flex hose Patented lift design creates strong seal
- High quality swiveling casters (8) 4" diameter and 3" diameter drum casters

Newly designed dual paddles Provides twice the cleaning



LAGUNA P-FLUX 1 Series Cyclone Dust Extractor

Part No. LGT-PFLUX1B

- 1100 W (1-½ HP) induction motor
- 900 CFM max. airflow
- 10.1"/H20 max. static pressure
- 94 litres drum capacity
- Footprint (W×D×H): 1168×610×1753 mm



LAGUNA C-FLUX 3 Series Cyclone Dust Extractor

Part No. LGT-CFLUX3B

- 2200 W (3 HP) 32 A induction motor
- 2253 CFM max. airflow
- 11.2"/H20 max. static pressure
- 174 litres drum capacity
- Footprint (W×D×H): 1420×720×2350 mm



LAGUNA P-FLUX 3 Series Cyclone Dust Extractor

Part No. LGT-PFLUX3B

- 2200 W (3 HP) 32 A induction motor
- 1624 CFM max. airflow
- 11.2"/H2O max. static pressure
- 174 litres drum capacity
- Footprint (W×D×H): 1300×700×2260 mm



carbatec **CARBATEC**

Pleated Filter Cartridges to suit all Carbatec dust collectors

Please contact us or visit our website for information.



Dust Collection Bucket 23 litres Part No. TRI-DCA300



LAGUVA

LAGUNA A-Flux 1/5HP Room Air Filtration Unit

Part No. LGT-AFLUX

Replacement filter options available. Please contact us or visit our website



carbatec

CARBATEC 1700 CFM Room Air Filter

Part No. AF-2000C Also available 650 CFM Room Air Filter Part No. AF-1000C

Schools switch options are available. Please contact us for further information.





CARBATEC In-Line Cyclone **Dust Collector**

Part No. CDC-INLINE-02

- Unpowered unit connects to your existing dust collector or dust system
- Sits between your powered collector and your machines
- Footprint (W×D×H): 640×760×1480 mm





CARBATEC 1200 CFM Portable Dust Collector

Part No. DC-1200P

- 1500 W (2 HP) induction motor
- 1200 CFM max. airflow
- Twin 4" inlet
- Footprint (W×D×H): 560×850×1950 mm



carbatec CARBATEC 650 CFM PORTABLE CYCLONE DUST COLLECTOR Part No. CDC-650P 1500 W (2 HP) induction motor Efficient dust/air separation 650 CFM max. airflow Twin 4" inlet Footprint (W×D×H): 1138×654×1810 mm

carbatec.



CARBATEC 500 CFM Under Bench Dust Collector

Part No. DC-F500H

- 750 W (1 HP) induction motor
- Can be wall mounted
- Optional cartridge filter available
- 500 CFM max. airflow
- Single 4" inlet
- Footprint (W×D×H): 450×1200×390 mm

Why a dust-collector?

A clean, dust-free work place is not only safer, but far less work in the long run. There is less cleanup and less airborne dust, which is very important when it comes to the finishing stage and your health. Carbatec offer many options in dust collection from small units designed for single machines to large units capable of connection to multiple machines.



CARBATEC 850 CFM Portable Cyclone Dust Collector

Part No. CDC-850P

- 1500 W (2 HP) induction motor
- Efficient dust/air separation
- 850 CFM max. airflow
- Triple 4" inlet
- Footprint (W×D×H): 660×1200×1750 mm





carbatec.

A comprehensive range of hose, collection bags and dust fittings are available. Please contact us or visit our website for further information.



carbatec

CARBATEC Professional Twin Bag Dust Collector

Part No. DC-2300P

- 2100 W (2-3/4 HP) induction motor
- Massive dust holding capacity
- 1800 CFM max. airflow
- Triple 4" inlet
- Footprint (W×D×H): 1550×750×2220 mm





I2R A Series CNC A24 Machine 610 x 1220 mm

Accessories not included. Part No. I2R-A24



I2R A Series CNC A23 Machine 610 x 915 mm

Accessories not included. Part No. I2R-A23



I2R A Series CNC A22 Machine 610 x 610 mm

Accessories not included. Part No. I2R-A22



I2R A Series Stand Suits A24 CNC Machine 610 x 1220 mm

PC and accessories not included.

Part No. I2R-AS800



I2R A Series Stand Suits A23 CNC Machine 610 x 915 mm

PC and accessories not included.

Part No. I2R-AS600



I2R A Series Stand Suits A22 CNC Machine 610 x 610 mm

PC and accessories not included.

Part No. I2R-AS400



I2R Safety Enclosure for A Series

Available in 3 sizes

Part No. I2R-SAFETY-A22

Part No. I2R-SAFETY-A23

Part No. I2R-SAFETY-A24

of safety and regulatory compliance.

These enclosures are custom-designed and manufactured in Australia, specifically for schools and other institutions that require the highest level



carbatec.com.au

Schools switch options are available. Please contact us for further information.

* Carbatec supplied Machinery meet all applicable Australian Standards. Please confirm that individual specifications meet relevant State or Territory specific school OHS Requirements.





I2R Magnetic Dust Shoe for i2R A/B Series CNC Part No. I2R-ADS221




I2R
CNC Hold Down Clamps
Part No. I2R-I2RHC1



I2R Professional Tool Box Part No. I2R-TB005



I2R
Rotary 4th Axis Expansion Kit
Part No. I2R-RK360



R

PhotoVCarve

Photo VCarve by Vectric Part No.
VEC-PHOTOVCARVE



Aspire by Vectric
Part No.
VEC-ASPIRE



CNC SOFTWARE

Carve Pro by Vectric
Part No.
VEC-VCARVEPRO



CNC ROUTER BITS





AMANA TOOLS
AMS-177-K 8 Piece Deluxe CNC Bit Collection
1/4" Shank
Part No. AM-AMS-177-K



AMANA TOOLS

AMS-188-K 4 Piece CNC Spektra Bit Set 1/4" Shank

Part No. AM-AMS-188-K



AMANA TOOLS AMS-254-K 3 Piece CNC Spektra Bit Set 1/4" Shank

Part No. AM-AMS-254-K







LAGUVA

LAGUNA

Revo 12/16 Midi Lathe CE Model*

Part No. LGT-REVO-1216

- 750 W (1 HP) induction motor
- 50-3000 rpm variable speed
- 24 position indexing
- 640 mm between centres
- 405 mm swing over capacity
- Footprint (W×D×H): 750×226×442 mm (without stand)

LAGUNA Revo 18/36 Lathe CE Model*

Part No. LGT-REVO-1836

- 1500 W (2 HP) induction motor
- 50-3500 rpm variable speed
- 14/36/48 position indexing
- 910 mm between centres
- 450 mm swing over capacity
- Footprint (W×D×H): 1524×660×1194 mm

LAGUNA Revo 24/36 Lathe CE Model

Part No. LGT-REV0-2436

- 2200 W (3 HP) induction motor
- 50-3500 rpm variable speed
- 14/36/48 position indexing
- 910 mm between centres
- 610 mm swing over capacity
- Footprint (W×D×H): 1524×660×1270 mm



NOVA Comet II DR Midi Lathe EVS with Digital Readout

Part No. **TK-COMET-DR**

- 550 W (3/4 HP) brushed motor
- 240-4000 rpm variable speed
- 12 position indexing
- 419 mm between centres
- 300 mm swing over capacity
- Footprint (W×D×H): 850×300×420 mm



NOVA Orion 18"x 22" DVR Lathe

Part No. TK-ORION

- 1500 W (2 HP) direct drive motor
- 100-5000 rpm variable speed
- 24 position indexing
- 578 mm between centres
- 457 mm swing over capacity
- Footprint (W×D×H): 1130×597×1245 mm

Woodturning is a having a massive resurgence in popularity. Your project can be started and completed in a day with only a few basic tools and a lathe, available in a variety of sizes and configurations.

Mini Lathes are usually designed to be light enough to be moved onto a workbench and stored away when not being used. When choosing your mini lathe, consider its 'swing-over' capacity, and the maximum length between the head and tail stocks. This will dictate the maximum length of your completed project. It's a great start on your journey to learn to turn, with models available for just a few hundred dollars.

Midi lathes offer some extra 'swing-over' capacity and extra power. They can also be a full featured, full-size lathe, with a modified and shortened bed, giving you a compact footprint but more versatile machine. It's a great upgrade up from a mini lathe, where your skills are growing, but your workshop space isn't.

Full-sized lathes are for many turners the first and the last lathe they ever buy. Where space permits, a full-sized lathe is just as capable at small, intricate project work as it is at creating a four-poster bed. The widest choice of features, drive types, power etc. Many have outboard turning capabilities, to allow turning pieces of a very large diameter. Higher power for great control and quicker work.

Schools switch options are available - please contact us for further information.

*Carbatec supplied Machinery meet all applicable Australian Standards. Please confirm that individual specifications meet relevant State or Territory specific school OHS Requirements.

carbatec



CARBATEC Benchtop Lathe

Part No. WL-B1220H

- 925 W input / 750 W (1 HP) universal motor
- 300-3500 rpm variable speed with digital readout
- 535 mm between centres
- 305 mm swing over capacity
- Footprint (W×D×H): 1030×310×410 mm



CARBATEC Benchtop Lathe

Part No. WL-B1420P

- 1 HP induction motor with delta VFD (Variable Frequency Drive)
- 50-3200 rpm variable speed with digital readout
- 510 mm between centres
- 355 mm swing over capacity
- Footprint (W×D×H): 1090×410×480 mm



CARBATEC Economy 900 mm Variable Speed Wood Lathe

Part No. WL-900H

- 560 W (3/4 HP) induction motor
- 500-2000 rpm variable speed
- 840 mm between centres
- 300 mm swing over capacity
- Footprint (W×D×H): 1600×400×1120 mm



CARBATEC Economy 1100 mm Variable Speed Wood Lathe

Part No. WL-1100P

- 1100 W (1-1/2 HP) induction motor
- 500-2000 rpm variable speed
- 1130 mm between centres
- 410 mm swing over capacity
- Footprint (W×D×H): 2000×450×1200 mm



CARBATEC Electronic Variable Speed Compact Floor Lathe

Part No. WL-1324P

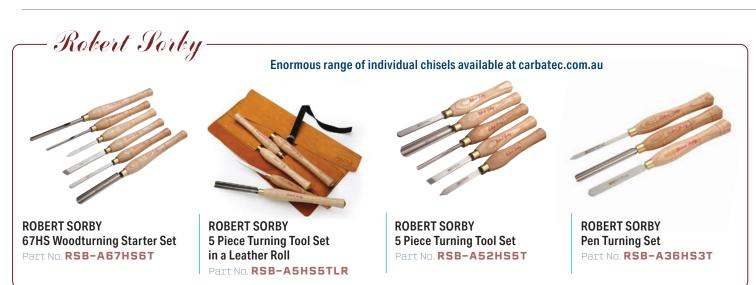
- 750 W (1 HP) Servo induction motor with VFD (invertor)
- 100-3250 rpm variable speed
- 540 mm between centres
- 328 mm swing over capacity
- Footprint (W×D×H): 1290×580×1090 mm




CARBATEC Deluxe Electronic Variable Speed Floor Model Lathe

Part No. **WL-1624P**

- 1500 W (2 HP) induction motor with Delta VFD (invertor)
- 100-3000 rpm over two belt ranges
- 560 mm between centres
- 408 mm swing over capacity
- Footprint (W×D×H): 1570×580×1230 mm









SOBA
7 Piece
Centre Punch Set
Part No. CT-180900



carbatec.



CARBATEC 3 Piece Tungsten Carbide Deep Swan Neck Hollowing Woodturning Chisel Set

Part No. CT-WTC-CHTS3



CARBATEC 3 Piece Cryogenic M2 HSS Medium Woodturning Chisel Set

Part No. CT-WTC-3S-CRYO



CARBATEC
3 Piece Tungsten Carbide
and Stainless Steel
Small/Medium Scraper Set
Part No. CT-WTC-RCT3



CARBATEC
6 Piece Cryogenic M2 HSS
Medium Woodturning Chisel Set
Part No. CT-WTC-6S-CRYO



CARBATEC
4 Piece Tungsten Carbide
and Stainless Steel
Medium/Large Scraper Set
Part No. CT-WTC-RCT4



CARBATEC
6 Piece Cryogenic M2 HSS
Large Woodturning Chisel Set
Part No. CT-WTC-6CT-CRYO

NEW!

Introducing the new range of individual chisels!
Featuring the same high quality Cryogenic M2 HSS, with 63-65 Rockwell lasting 2-3x longer than regular M2 HSS, these chisels offer a way to expand your turning capacity.



CARBATEC Cryogenic M2 HSS 38 mm Bowl Scraper

Part No. CT-WTC-BS-38



CARBATEC Cryogenic M2 HSS 38 mm Round Nose Scraper

Part No. CT-WTC-RNS-38



Cryogenic M2 HSS 2.3 mm

Part No. CT-WTC-PT-32

CARBATEC

Euro Parting Tool

CARBATEC
Cryogenic M2 HSS
French Curve Negative Cut Scraper

Part No. CT-WTC-AS-2040



CARBATEC Cryogenic M2 HSS 16 mm Bowl Gouge

Part No. **CT-WTC-BG-16**Also available in 12 mm.



CARBATEC Cryogenic M2 HSS 16 mm Spindle Gouge

Part No. CT-WTC-SG-16
Also available in 6.35 mm.



CARBATEC
Cryogenic M2 HSS 40 mm
Roughing Gouge

Part No. CT-WTC-RG-40



HERMES Sandpaper Sheets

Available in:

60, 80, 120, 150, 180, 240, 320 & 400 grit Part No. SS-240

HERMES Wet & Dry Sandpaper Sheets

Available in:

600, 800, 1000, 1200, 1500 & 2000 grit

Part No. WD-1200



carbatec

CARBATEC 20 Pce Drum Sanding Set 2 1/2" Long

Part No. DRUM-20L

Replacement Sleeves for DRUM-20L Set:

Part No. DRUM-20LS



CARBATEC Drum Sanding Spindle Set with Sanding Sleeves

Part No. CT-DS-4PCE

Replacement Sleeves 80 grit:

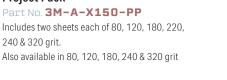
Part No. CT-DS-80G

Replacement Sleeves 120 grit: Part No. CT-DS-120G

NEW!

3M

XtractTM 150 mm Sanding Disc **Project Pack**





CARBATEC Belt/Disc Cleaning Stick - Large Part No. BELT-CLEANER-L Also available in medium size.



Hermes Sandpaper Wraps and Rolls for Wide Drum Sanders

WIDE DRUM **SANDERS**

PRE-CUT

25 METER

ROLLS

WRAPS



carbatec.

WDS-4080P

AGUVA



WDS-SP-40

WDS-SP-80 WDS-SP-120 WDS-SP-180

WDS-SP-MIX*

SPR-3-60-25

SPR-3-80-25

SPR-3-120-25

SPR-3-180-25

SPR-3-240-25

LAGUVA

LGT-WDS-1938

CT-WDSP1938-60 CT-WDSP1938-80 CT-WDSP1938-120

CT-WDSP1938-180

CT-WDSP1938-MIX*

carbatec

WDS-630C

AGUVA

LGT-WDS-2550

MS-SP-60

MS-SP-80

MS-SP-120 MS-SP-MIX*

* Mix packs include 1 × 80G

wrap and 1 × 120G wrap

SPR-4-60-25

SPR-4-80-25

SPR-4-120-25

SPR-4-180-25

SPR-4-240-25

carbatec



CARBATEC 5pce Sandpaper Strips Part No.

CT-SPS-5



CARBATEC 5 Pce Mesh Sanding Kit Part No.

CT-SMS-5

A comprehensive range of sandpaper sizes and grits is available. Contact us or visit our website for more information.

KUSTOM CREATIONS Kustom Blu-Sheen Wet Sanding Solution

Part No. **KM-BLU**







BOW PRODUCTS Products GuidePro Bandsaw Guide Part No. BOW-GP5

carbatec

BOW-PP1

Part No. PS-20

carbatec. **CARBATEC**



CARBATEC Push Block & Stick Pack - 5 piece Part No. CT-PBK-5PCE



BOW PRODUCTS PushPro Push Stick Part No. BOW-PP1



CARBATEC Push Blocks - Pair

Part No. **PB-1**



CARBATEC Twin Featherboard Set

Part No. CT-FB-2PCE



Hedgehog

HEDGEHOG Spiral Featherboard

Part No. HH-100

Also available: Large Stacking Accessory Part No. HH-30



KREG Single Featherboard

Part No. KR-PRS3010



BOW PRODUCTS FeatherPro Featherboard Part No. **BOW-FP1**

BOW PRODUCTS FeatherDuo Dual Featherboard Stack

Part No. **BOW-FP3**



BOW PRODUCTS FencePro Featherboard Part No. **BOW-FP4**



KREG Twin Featherboards Part No. KR-PRS3020



MAGSWITCH Universal Featherboard

Part No. MAG-0015



ARCHER ARCHER Leather Shop Apron Part No. **AR-1783**



carbatec. **CARBATEC** Canvas Apron Part No. **67K10-06**



RESPIRATORY PROTECTION **EYE PROTECTION HEARING PROTECTION**



All the best 3M[™] safety solutions are available at



3M GOGGLEGEAR 500 SERIES SAFETY GLASSES



3M OPTIME II DELUXE LOW PROFILE EARMUFFS



More 3M safety solutions at carbatec.com.au

	Quick Latch 6500QL Series HALF-FACE MASKS	Quick Latch mechanism allows you to quickly drop down your mask when out of the contamination area. AMM Coal Flow when makes breathing against while reducing	3M-6501QL	small
		 3M[™] Cool Flow[™] valve makes breathing easier while reducing heat or moisture build-up. Exhalation valve directs exhaled breath downward 	3M-65 <mark>02QL</mark>	medium
		 Filter solutions available for all wood working needs including nuisance level organic vapor or gas. Also available: kits including mask and extra cartridges or filters 	3M- <mark>6503QL</mark>	large
	Secure Click HALF-FACE MASKS	Allows easier communication with mask onPush button seal check	3M-HF-801SD	small
		Speaking diaphragmSecure click connection	3M-HF-802SD	medium
		Low profile , wide view and high compatibility Also available: kits including mask and extra cartridges or filters	3M-HF-802SD	large
	Asbestos/Dust 6000 Series FULL-FACE MASK KITS	Large lens provides a wide field of viewLightweight	3M-6835S	small
		Silicone face seal for comfort and ease of cleaning Centre adapter directs exhaled breath downward	3M-6835M	medium
		Includes full-face mask, filters, wipes, earplugs, guide and container	3M-6835L	large
J. Control of the con	E. A. R Ultrafit EARPLUGS	Reusable triple flange designAvailable in cases for hygienic and safe storage	3M-340-4001	uncorded
		Push to fit style for easy and hygienic fitAvailable in box of 50	3M-340-4002	corded
9-20	No Touch EARPLUGS	Easy to use, no need to roll the foam before fitting Convenient stem for quick and hygienic insertion	3M-P2000	uncorded
No.		Tapered shape fits the ear canal comfortablyAvailable in box of 100	3M-P2001	corded
	Optime I Low Profile EARMUFFS	Reduce noise levels up to 28 dB	3M-H510A	headband
		 Combines easily with other safety equipment, lightweight Large space inside the cups helps minimise heat & moisture build-up 	3M-H510B	neckband
		Soft, wide cushions reduce pressure around the ears	3M-H510F	foldable headband
	Optime II Deluxe	 Reduce noise levels up to 32 dB High level hearing protection that muffles even extremely 	3M-H520A	headband
	Low Profile EARMUFFS	low frequencies Large space inside the cups helps minimise heat & moisture build-up	3M-H520B	neckband
		Soft, wide cushions reduce pressure around the ears	3M-H520F	foldable headband
	Blue BROW GUARD VISOR & CHIN GUARD	 Low to high impact protection Ratchet adjustable headband Friction pivoting system for lifting and lowering 	3M-VC107	
	Gogglegear 500 Series SAFETY GLASSES	 Scotchgard Anti-Fog coating retains its effectiveness for at least 25 washings Low profile, clear lenses Indirect ventilation 	3M-GG501NSGAF-AS	
	Secure Fit 200 & 400 Series SAFETY GLASSES	 Self-adjusting and snug fit keeps eye wear in place 3M Pressure Diffusion Temple Technology 	3M-SF201AF-AS	Frameless
		Lightweight (less than 30 g) Anti-scratch coating	3M-SF401AF-AS	Anti-Fog, Black & green
The state of the s	2700 Series Clear SAFETY GLASSES	 For use over prescription glasses Low-profile design 	3M-2700	



TITEBOND Original Wood Glue, 3.8 I

Part No. TBD-1-3785ML

Also available in 237 ml, 473 ml & 946 ml.



TITEBOND

II Premium Wood Glue, 3.8 I Part No. TBD-2-3785ML

Also available in 237 ml, 473 ml & 946 ml.



TITEBOND

III Ultimate Wood Glue, 3.8 I

Part No. TBD-3-3785ML

Also available in 237 ml, 473 ml, & 946 ml.



Titebond*

PREF

TITEBOND

Liquid Hide Glue, 237 ml

Part No. TBD-LH-237ML



TITEBOND Melamine Glue, 473 ml

Part No. TBD-MM-473ML



TITEBOND

Polyurethane Glue, 355 ml Part No. TBD-POL-355ML



TITEBOND

Quick & Thick Multi-Surface Glue

Part No. TBD-QT-237ML



PREP

Multi-Use Adhesive, 500 ml

Part No. PREP-MULTI-500



ZAP

ZAP CA, Thin Viscosity, 2 oz, Cyanoacrylate 'Super' Glue

Part No. ZAP-THIN



ZAP

ZAP-A-GAP, Medium Viscosity, 2 oz, Cyanoacrylate 'Super' Glue

Part No. ZAP-MEDIUM



ZAP

SLO-ZAP, Thick Viscosity, 2 oz, Cyanoacrylate 'Super' Glue

Part No. ZAP-THICK



ZAP

ZIP KICKER, CA Accelerator, 2oz, Cyanoacrylate 'Super' Glue

Part No. ZAP-ACCEL



TITEBOND Titebrush

Part No. TBD-TITEBRUSH



ROCKLER

ROCKLER Glue Applicator Set

Part No. **RK-57361**



carbatec.

CARBATEC Glue Bottle Set

Part No. **GS-114**



3-Piece Silicone Glue **Application Kit**

Part No. **RK-43662**



46



Michael W **ORGANOIL** Citrus Terpene - 1 litre Part No. ORG-CITRUS-1LTR



- Killia **ORGANOIL** Tung Oil - 1 litre Part No. ORG-TUNG-1LTR



ORGANOIL Danish Oil - 1 litre Part No. ORG-DO-1LTR

alicolate (



Rollion **ORGANOIL** Hard Burnishing Oil - 500 ml Part No. ORG-HB-500ML



ORGANOIL Wax & Polish - 500 ml Part No. ORG-WP-500



U-BEAUT Food Safe Mineral Oil Part No. **UB-FS**



U-BEAUT Shellawax Glow - 500ml Part No. **UB-SGW**



U-BEAUT Sanding Sealer - 500 ml Part No. UB-SS500



U-BEAUT EEE Ultra Shine Part No. **UB-EEE**



KUSTOM CREATIONS Kustom Rotary Polish Step 1 and Step 2 Set Part No. KM-ROT-SET



KUSTOM CREATIONS Kustom Wax Beeswax Paste and Liquid Set Part No. KM-BEESWAX-SET











Owhittle WHITTLE WAXES Evolution Matte Hardwax Oil - 0.5 I Part No. WW-TEM30279



WHITTLE WAXES Satin Hardwax Oil - 0.5 I Part No. WW-TES30285



WHITTLE WAXES Hardwax Oil, Evolution Classic - 0.5 I Part No. WW-TEC30282



Whittle WHITTLE WAXES Gloss Hardwax Oil - 0.5 I Part No. WW-TEG30288



CARBATEC Continuous Sweeping Clock Movement 14 mm Shaft

Part No. CLK-CS14

Also available in:

11 mm: Part No. CLK-CS11

7 mm: Part No. CLK-CS7



CARBATEC Clock Movement 24 mm Shaft

Part No. **CLK-7290**

Also available in:

17 mm: Part No. CLK-7260 11 mm: Part No. **CLK-7190**

8 mm: Part No. CLK-7160



A comprehensive range of clock hands and numbers is available. Please contact us or visit our website for more information.









CARBATEC Lazy Susan Bearings

Available in several sizes:

L-33: 3" L-88: 8" L-44: 4" L-99:9" L-66: 6" L-120: 12"





Part No. **PEN-1**

Also available with gold clip: Part No. **PEN-1V**



CARBATEC Pen Refill - Blue

Part No. **REFILL BLUE**

Also available:

Part No. REFILL BLACK



CARBATEC Pen Mill (Unhandled) for 7 mm Pens Part No. **PEN-MILL**



CARBATEC Pen Mandrel #2MT Part No. MAND-92



CARBATEC Assorted Tasmanian Timber Pen Blanks Pack of 5

Part No. WPP-TAS1



CARBATEC Jacobs Style Chuck 13 mm / #2MT

Part No. **HM-6**



CARBATEC Quick Action Self-Centring Pen Blank Drilling Jig

Part No. CT-PV4

A comprehensive range of pen parts and pen blanks is available in timber or resin. Please contact us or visit our website for more information.





CARBATEC Long Series Brad Point Bit 7 mm - HSS

Part No. BPD-8MM-PRC Also available in 8mm, 10 mm, 3/8" and 27/64"

HARDWARE & PROJECT SUPPLIES



PIGMENTS



EYE CANDY
Hue Series Box Set
Part No.
ECC-02003



EYE CANDY
Colour Shift Box Set
Part No.
ECC-02023



EYE CANDY
Neon Series Box Set
Part No.
ECC-02025



EYE CANDY
River Ocean Box Set
Part No.
ECC-08001-05



EYE CANDY
Glow in the Dark Box Set
Part No.
ECC-02027-05

A comprehensive range of individual coloured pigments is also available. Please contact us or visit our website for more information.







KUSTOM CREATIONS Kustom Grit Superfine and Microfine Grit Step 1 and Step 2 Set

Part No. KM-GRIT-SET



ATL
Perfect Cast 2 Part Resin & Hardener
Deep- 15 litre kit

Part No. **ATL-DEEP-E**

Available in 750 ml, 1.5 litre, 3.5 litre, 6 litre, 30 litre





ATL
Perfect Cast 2 Part Resin & Hardener
Rigid - 15 litre kit

Part No. **ATL-RIGID-E**

Available in 750 ml, 1.5 litre, 3.5 litre, 6 litre, 30 litre



ROBERT SORBY
Peter Child Artist's
Pyrography Machine
Part No. RSB-PYRO2400



FLEXCUT
KN50 Sloyd Knife
Part No. FLX-KN-50



FLEXCUT
Flexible Drawknife
Part No. FLX-KN-16



FLEXCUT
3 Knife Starter Set
Part No. FLX-KN-500



Flexcut*

FLEXCUT KN52 Single Bevel Sloyd Hook Knife Part No. FLX-KN-52



FLEXCUT
6 Piece Mallet Starter Set
Part No. FLX-MC-150



FLEXCUT
Beginner Palm & Knife Set
Part No. FLX-KN-600



FLEXCUT Knife Strop

Part No. FLX-PW-14



FLEXCUT
Gold Compound
Part No. FLX-PW-11



Slipstrop Kit
Part No. FLX-PW-12

A comprehensive range of individual woodcarving chisels is available. Please contact us or visit our website for more information.



NEW!



Ramia workbenches beat building your own! They are faster, cost-effective, and come in a variety of options. Made with solid Birch wood, they are easy to assemble and boast beautiful finishes. Find them at Carbatec along with cabinets and accessories.





NEW!



RAMIA

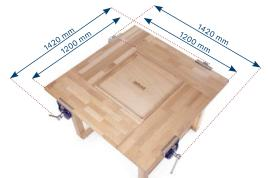
Quad Teaching Workbench - SCHOOL Series

Part No. **RM-SCH-X**

- 4 vices (190 mm capacity)
- 40 mm thick worktop
- Pre-drilled bench dog holes for each vice
- Shared tool well in the centre
- 8 round bench dogs included

RM-SCH-X

This 1200 mm square worktop is great for introducing students to woodworking. The timberjawed, metal woodworking vices are robust enough for new woodworkers but won't damage their work. Sturdy timber legs provide a stable base for this workbench. Optional adjustable steel legs and locking storage cupboards are also available.



Shown with optional adjustable steel legs Part No. RM-STEEL



Shown with optional locking cabinet

Part No. RM-SCH-XZ





RM-PRO-ASM1700


Designed for the exacting woodworker, this premium workbench features two traditional vices (front and tail) and a 50 mm worktop. Weighing in at 90kg, this bench provides a stable platform for your most demanding projects.

NEW!

RAMIA Premium Monster 1700 Workbench -PRO Series

Part No. RM-PRO-ASM1700

- Front vice: 190 mm capacity
- Tail vice: 145 mm capacity
- 50 mm thick worktop with pre-drilled bench dog holes
- Tool well ar rear of worktop
- Storage drawer
- Shared tool well in the centre
- 4 PRO Series round bench dogs included











NEW!

RAMIA Storage Cabinet PRO Series

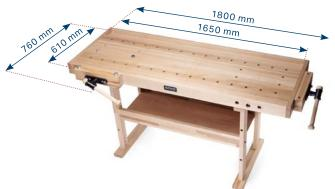
Part No. RM-PRO-II

- Twin door cabinet with middle shelf
- Four drawers (390 x 365 mm)
- Compatible with Premium Plus 1600 Workbench (RM-PRO-AS1600)
- Compatible with Premium Monster 1700 Workbench (RM-PRO-ASM1700)

RM-PRO-II

Fits most Ramia PRO series workbenches. It is composed of a twin-door cupboard with a middle shelf next to four drawers. It conveniently stores your frequently used tools away from dust and shavings while adding weight to your workbench.







RM-HB-D1800

A versatile workbench at a reasonable price. It comes with two traditional front woodworking vices and has four mounting locations, so the vices can be mounted to suit your workshop needs and personal preference. The worktop has two rows of pre-drilled dog holes, a tool storage shelf and features a tool well in the back.



NEW!

RAMIA Storage Cabinet HOBBY Series

Part No. **RM-HB-II**

- Twin door cabinet with middle shelf
- Four drawers (390 x 365 mm)
- Compatible with Diamond 1800 Workbench (RM-HB-D1800)



RM-HB-FF

This workbench is remarkably stable for such a portable and convenient platform. The 30 mm worktop securely fastens to the support legs providing a sturdy platform for your latest project. Dog holes and a front vice offer quick, convenient clamping. When your project is complete, this bench quickly disassembles and can be stored out of the way.

NEW!

RAMIA Portable Workbench **HOBBY Series**

Part No. **RM-HB-FF**

- 1 vice
- · Single 130 mm capacity front vice with left or right-hand installation option
- 30 mm thick worktop with pre-drilled bench dog holes
- Easy to assemble and disassemble yet stable enough for demanding projects
- 4 round bench dogs included





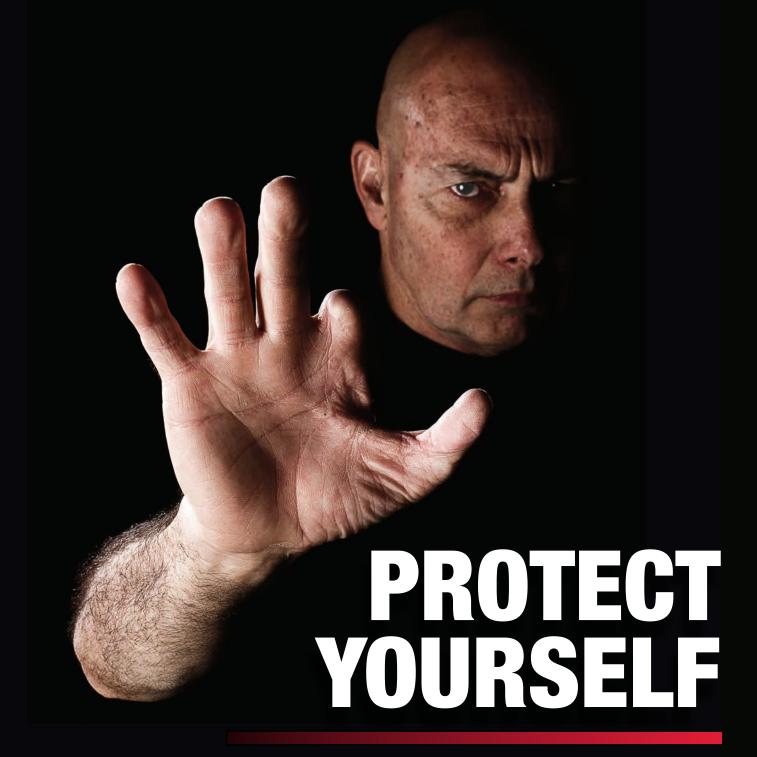
At a glance

SCHOOL SERIES					
Product name	Quad Teaching Workbench	Square Teaching Workbench	Dual-Sided Workbench	Adjustable Steel Legs for 4-Station Workbench	Storage Cabinet
Product code	RM-SCH-X	RM-SQUARE	RM-GOAL	RM-SCH-STEEL	RM-SCH-XZ
Core range/Special order	Core Range	Special Order	Special Order	Core Range	Special Order
Number of vices	4	4	4	0	0
Vice type	Quick release	Front vices	Front & side vices	_	_
Working width (mm)	1200	1380	1250	_	_
Overall width (mm)	1420	1850	1540	970	850
Working depth (mm)	1200	1380	850	970	_
Overall depth (mm)	1420	1850	1140	_	425
Worktop height (mm)	840	840	850	910	500
Weight (kg)	96	112	74	22	31
Compatible with	RM-SCH-XZ RM-SCH-STEEL	RM-SCH-XZ RM-SCH-STEEL	_	RM-SCH-X RM-SQUARE	RM-SCH-X RM-SQUARE

At a glance



PROFESSIONAL SERIES								
Product name	Premium Superb Workbench		Premium Monster Workbench		Premium Plus Workbench		Storage Cabinet	
	RM-PRO-APS		RM-PRO-ASM		RM-PRO-AS		RM-PRO	RM-PRO
Product code	1700	2100	1700	2100	1600	2100	П	III
Core range/Special order	Special Order	Special Order	Core Range	Special Order	Core Range	Special Order	Core Range	Special Order
Number of vices	2		2		2		0	0
Vice	FRONT: Twin Screw TAIL: Double guide rail		FRONT: Traditional TAIL: Traditional		FRONT: Traditional TAIL: Traditional		_	_
Working width (mm)	1515	1910	1485	1910	1440	1920	_	_
Overall width (mm)	1745	2165	1700	2120	1640	2120	1195	1195
Working depth (mm)	615	615	620	620	620	620	_	_
Overall depth (mm)	830	830	790	790	790	790	480	565
Worktop height (mm)	870	870	870	870	870	870	460	450
Weight (kg)	124	141	90	97	76	91	40	45
Compatible with	RM-PRO-II	_	RM-PRO-II & III	_	RM-PRO-II & III	_	RM-PRO- AS1600 & ASM1700	RM-PRO- AS1600 & ASM1700
HOBBY SERIES								
Product name	oduct name Diamond Workbench		Portable Workbench		Portable Worktop		Storage Cabinet	
Product code RM-HB-		-D1800	RM-HB-FF		RM-HB-CW		RM-HB-II	
Core range/Special order	ore range/Special order Core Range		Core Range		Core Range		Core Range	
Number of vices 2		2	1		1		0	
Vice type Front		vice	Front vice		Front vice		_	
Working width (mm) 1650		50	1350		410		_	
Overall width (mm)	1800		1350		560		1000	
Working depth (mm)	610		500		360		_	
Overall depth (mm)	760		650		360		430	
Worktop height (mm) 850		850		_		500		
Weight (kg) 53		36		10		30		
Compatible with	RM-HB-II		_		_		RM-HB-D1800	





THE TABLE SAW IS THE MOST DANGEROUS TOOL IN YOUR SHED.

SawStop table saws stop on contact with skin. With 15 years of industry-leading quality and thousands of fingers saved, it's easy to see why SawStop is the #1 cabinet saw across North America and is growing fast in Australia.

Visit our knowledgeable team in store or call 1800 658 111

carbatec. THE HOME OF WOODWORKING

ADELAIDE 27 MAGILL RD STEPNEY SA 5069 BRISBANE 128 INGLESTON RD WAKERLEY

QLD 4154

HOBART 17 FARLEY ST GLENORCHY

TAS 7010

MELBOURNE 80-82 OSBORNE AVE SPRINGVALE VIC 3171 PERTH
1/168 BALCATTA RD
BALCATTA
WA 6021

SYDNEY
113 STATION RD
AUBURN
NSW 2144

AUCKLAND 110 HARRIS RD EAST TAMAKI

AKL 2013

CHRISTCHURCH 67 STURROCKS RD CASEBROOK CHC 8051

CARBATEC.COM.AU